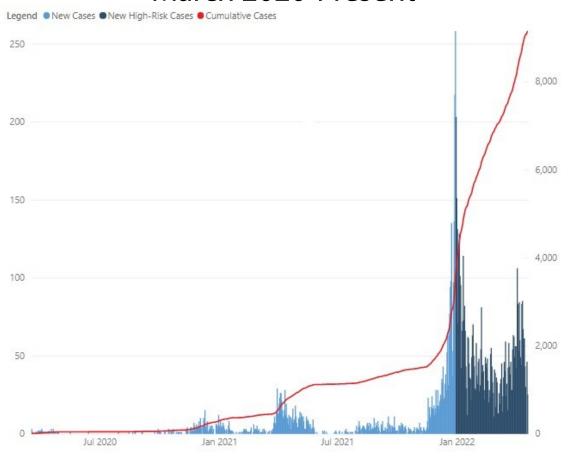








# Hastings Prince Edward Public Health COVID-19 Testing Data March 2020-Present



# A Look Back... Vacci COVID-19 Vaccine Clinic Hu Public He



The Medical Officer of Health, on behalf of Hastings Prince Edward Public Health, presents this certificate with heartfelt gratitude to

### The City of Belleville

in recognition of your unwavering support and invaluable contributions to the COVID-19 vaccination rollout.

By hosting a community vaccination clinic, you have supported the administration of over 105,000 doses of COVID-19 vaccine in our community. We are sincerely grateful for your dedicated and ongoing partnership throughout the COVID-19 pandemic response.



March 25, 2022

Dr. Ethan Toumishey Medical Officer of Health and CEO



#4 on Canada's Top 25 Communities to Live and Work Remotely

## **MoneySense**

#7 on Canada's Top 100
Best Places to Retire



#2 on Top 25 Canadian Growth Cities



ABOUT US ADVERTISE REVIEWS PAST ISSUES NEWSROOM PODCASTS CONTACT BVM PAYMENTS SUBSCRIBE UPLOAD Search here... Q



Tuesday, March 1, 2022 North America | Oceania | Caribbean

CITIES CIVIL AND MUNICIPAL PUBLIC SECTOR VOLUME 3 ISSUE 2


### BELLEVILLE, ONTARIO – BEYOND BEAUTIFUL

February 25, 2022



### **2021 Census of Population Data**







### **Actions Taken to Ease COVID-19 Impact on Residents:**

- Deferred property tax due dates
- Free garbage pick-up
- Maintained all City services
- Free transit
- Prioritized outdoor spaces



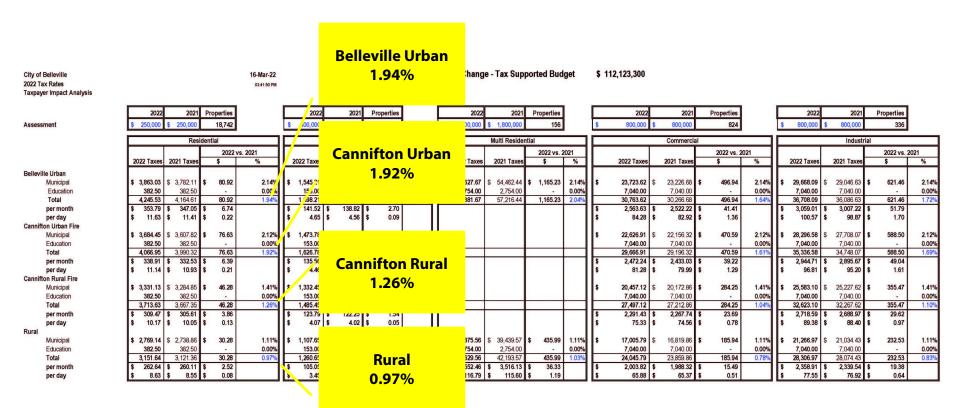


### 2019 to 2022 Capital and Operating Budgets

	Capital Budget	Operating Budget	Total Combined
2019	\$46,154,200	\$143,714,100	\$189,868,300
2020	\$39,535,800	\$145,922,300	\$185,458,100
2021	\$36,889,700	\$156,948,700	\$193,838,400
2022	\$87,156,900	\$164,592,200	\$251,749,100

Education taxes not included.

### **2022 Tax Supported Budget**




### **2019 to 2022 Tax Impact**

	Four-Year Average
Belleville Urban	1.39%
Cannifton Urban	1.32%
Cannifton Rural	0.88%
Rural	0.56%



Park Upgrades

- Cascade Park
- Haig Park
- **Stanley Parkette**
- Clarence Bird Park
- Thurlow Ball Diamond
- Mary Anne Sills Park





# **Housing Additions**

### **Housing Additions**

### **New Housing Units On-Stream**

	Total
Currently Under Construction	118
Currently in Process of Approval	1,497
This Term (December 2018-Present)	2,731

### **Construction Value**

## Residential, Commercial & Industrial Construction Value This Term

	Total				
Residential	\$256,137,832.72				
Commercial	\$65,846,316.17				
Industrial	\$84,557,665.07				



# Local Investment

### Belleville East Arterial Road



### Council







### Community Funding

## Hastings County Contributions 2019-Present

ا		Actual	Budget		
-	2019	2020	2021	2022	Total
General Assistance	2,205,306.00	2,332,730.00	2,055,764.00	2,303,600.00	8,897,400.00
Social Housing Long Term Care - Hastings	4,709,360.00	5,100,342.00	5,455,779.00	5,712,000.00	20,977,481.00
Manor Long Term Care - Centennial	2,361,465.00	2,550,191.00	2,718,118.00	2,770,700.00	10,400,474.00
Manor	391,351.00	435,941.00	408,707.00	498,100.00	1,734,099.00
Emergency Medical Services	3,527,870.00	3,844,358.00	3,997,477.00	4,137,600.00	15,507,305.00
911 Contract Services	61,512.00	68,098.00	73,185.00	78,300.00	281,095.00
Prov. Offences Revenue Share	(127,507.00)	(129,307.00)	(87,027.00)	(111,100.00)	(454,941.00)
	13,129,357.00	14,202,353.00	14,622,003.00	15,389,200.00	57,342,913.00

### **Community Funding**



### **Social Infrastructure Funding**

		Actual	500	Budget		
	2019	2020	2021	2022	Total	
Social Infrastructure		2000000				
Grants	316,400.00	337,400.00	328,800.00	337,400.00	1,320,000.00	

# **Community Funding** Helping one Child at a time It Takes... A Village




### Planning for a Better Belleville

- Strategic Plan
- Parkland and Recreation Master Plan
- Development Charges Bylaw
- Zoning Bylaw Consolidation
- Official Plan
- Community Improvement Plan



### **Historic Achievements**



# Belleville Senators



### Over the Years

## **Eight Year Comparison 2015-Present**

2015 Capital \$18,746,500

2022 Capital \$87,156,900

Operating	2015	2016	2017	2018	2019	2020	2021	2022
Total Operating Budget	115,596,300	120,930,700	127,639,400	132,854,700	143,714,100	145,922,300	156,948,700	164,592,200
Total Capital Budget	18,746,500	41,932,500	48,589,800	32,068,200	46,154,200	39,535,800	36,889,700	87,156,900
Total Operating and Capital	134,342,800	162,863,200	176,229,200	164,922,900	189,868,300	185,458,100	193,838,400	251,749,100



